
Why People Don't Contribute To Your Open Source Project












Mike McQuaid Lead Maintainer (2009-18) twitter.com/MikeMcQuaid





Mike McQuaid Senior Engineer (2013-18) github.com/MikeMcQuaid



Vopen-sourced



Mas users




(9) has contributors




0 has maintainers

why does no-one contribute to my project?



why does no-one my product?



(maybe it's bad)





y product created V product used




(a) sales call made




O product bought





why are they interacting with your project?





contributors



maintainers



funnel



no-one ever became a contributor without being a user first

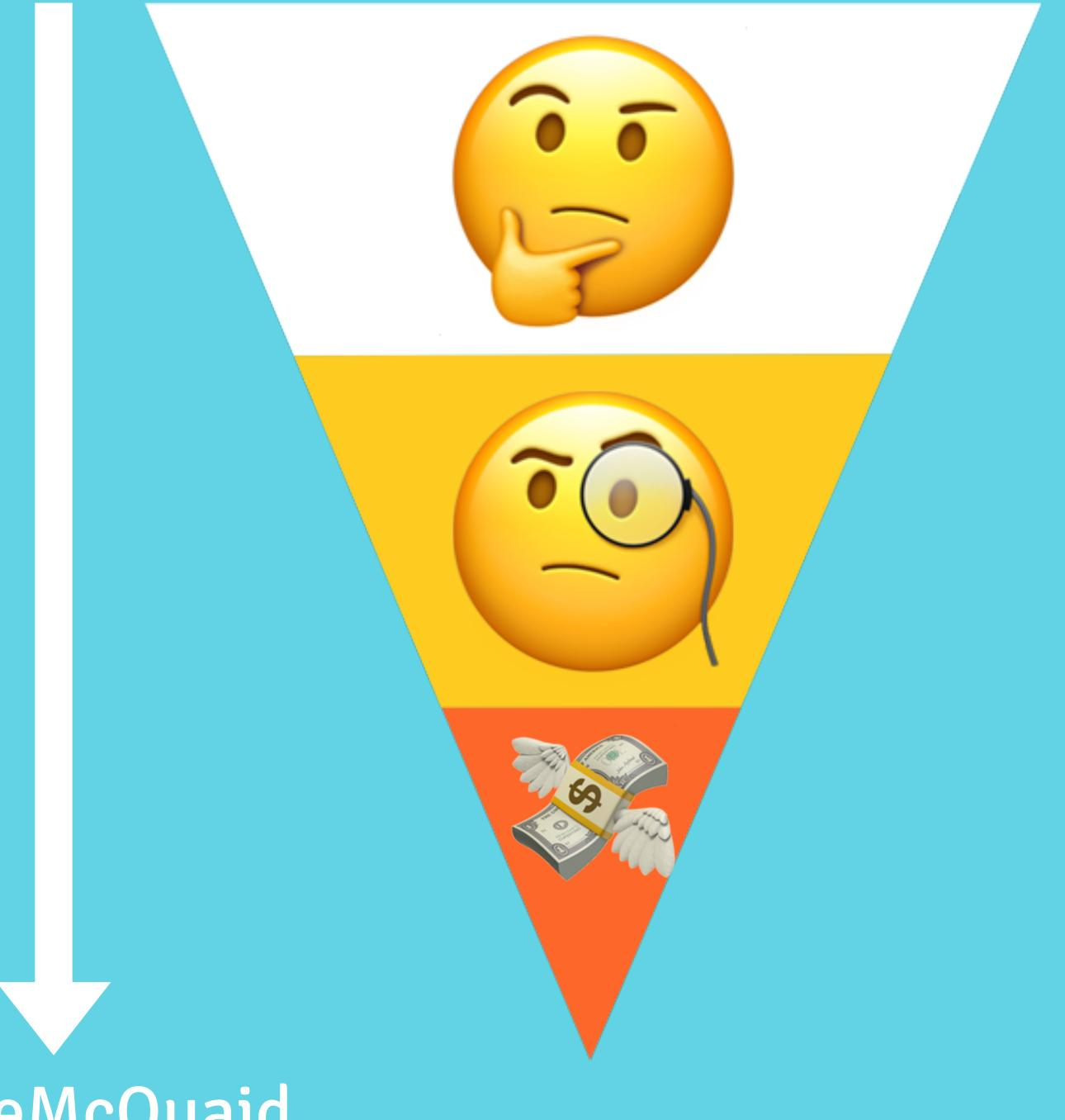
no-one ever became a maintainer without being a

no-one excels as a maintainer without remaining a

leads

prospects


sales



users

contributors

maintainers



upsell

most maintainers were talked into it





Holger Fuessler @HFuessler · Apr 5

@MacHomebrew Brew update fails with permission denied (publickey). Could this be related to 10.11.4? Please advise on where to get help.















@HFuessler Please open an issue at github.com/Homebrew/brew/... and we'll try to get you back up and running. ^t

7:51 PM - 5 Apr 2016







I

• • •



MikeMcQuaid commented just now

Owner







To help us debug this issue can you explain:

- What you were trying to do (and why)
- What happened
- What you expected to happen
- Step-by-step reproduction instructions (with as minimal input data as possible)



MikeMcQuaid commented just now

Owner





Could you try and open a pull request? This document should help and I'm happy to walk you through anything else.

Thanks!

How To Open a Homebrew Pull Request (and get it merged)

The following commands are used by Homebrew contributors to set up a fork of Homebrew's Git repository on GitHub, create a new branch and create a GitHub pull request ("PR") of the changes in that branch.

Depending on the change you want to make, you need to send the pull request to the appropriate one of Homebrew's main repositories. If you want to submit a change to Homebrew core code (the brew implementation), you should open the pull request on Homebrew/brew. If you want to submit a change for a formula, you should open the pull request on the homebrew/core tap or another official tap, based on the formula type.

Set up your own fork of the Homebrew repository

Core brew code related pull request

- 1. Fork the Homebrew/brew repository on GitHub.
 - This creates a personal remote repository that you can push to. This is needed because only Homebrew

docs.brew.sh/How-To-Open-a-Homebrew-Pull-Request.html

New Maintainer Checklist

This is a guide used by existing maintainers to invite new maintainers. You might find it interesting but there's nothing here users should have to know.

So, there's someone who has been making consistently high-quality contributions to Homebrew for a long time and shown themselves able to make slightly more advanced contributions than just e.g. formula updates? Let's invite them to be a maintainer!

First, send them the invitation email:

The Homebrew team and I really appreciate your help on issues, pull requests and your contributions around \$THEIR_CONTRIBUTIONS.

We would like to invite you to have commit access. There are no obligations, but we'd appreciate your continuing help in keeping on top of contributions.

A few requests:

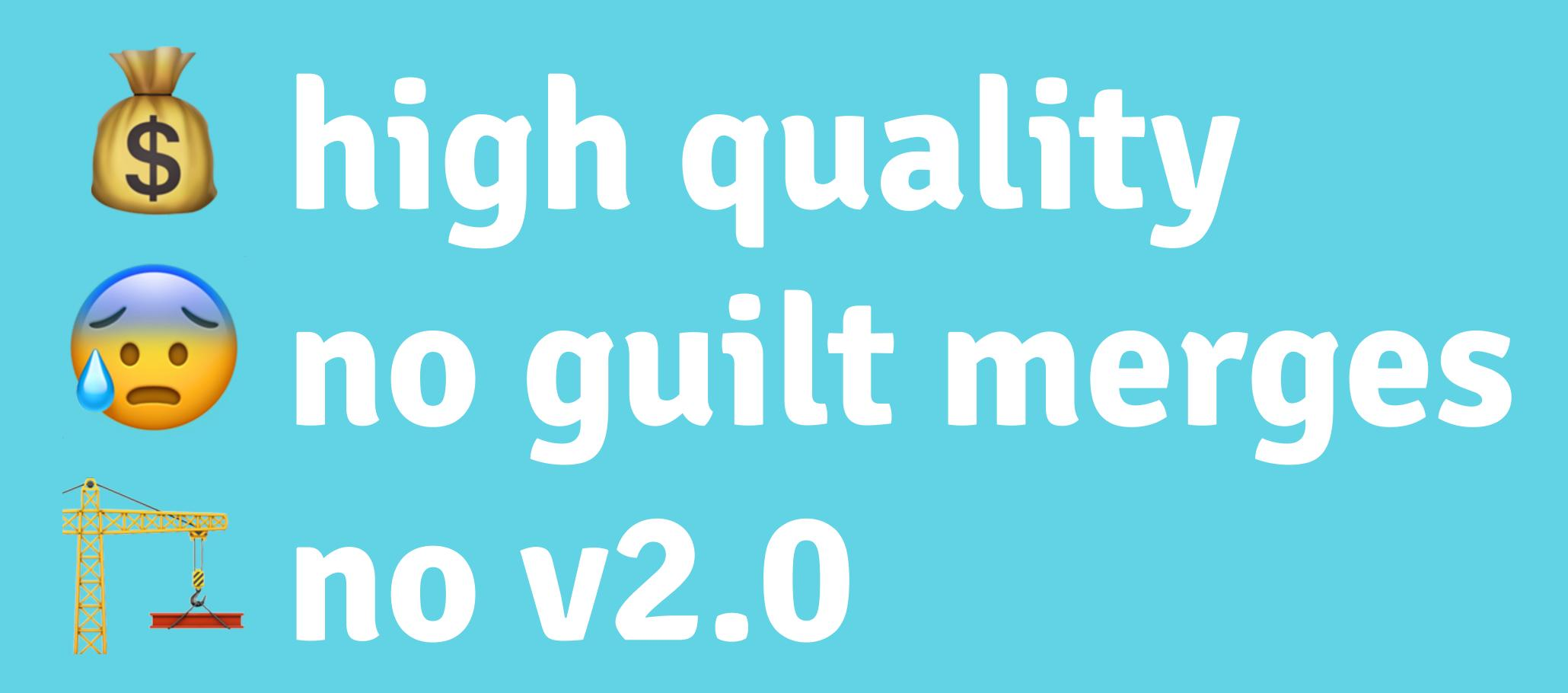
docs.brew.sh/New-Maintainer-Checklist.html

@MikeMcQuaid

retain



do you have a (very) leaky funnel?



contributors



maintainers





why does everyone contribute to my project?



questions?

